Cover and Edging Profiles

Plastic, for Aluminum Profiles (b-Modular System)







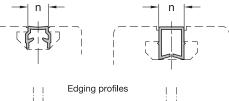
2

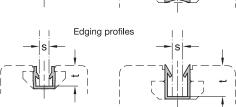




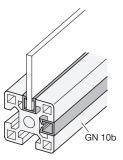


Use Cover profiles





Application example



Metric table

V	3	4		Dimensions in: millimeters / inches		
n	Length I in meters	Bundle Pieces	b ≈	h ≈	S Clamping range min max.	t
8 0.31	2	4	10 0.39	8.5 0.33	4 6	8 0.31
10 0.39	2	4	14 0.55	13 0.51	4 6	11.5 * 0.45

* 13.5 for aluminum profile 10b-454510L + 10b-459010L

Specification Plastic, Polypropylene (PP)

Black KS

RoHS

Cover and edging profiles GN 70b are inserted into the slot of aluminum profiles.

When used as a cover profile, they are installed with the closed side facing out. This way, they protect the slot from dust and dirt, cover the cables and hoses in the slot and make for a visually appealing appearance.

When used as an edging profile, they are installed with the open side facing out. This allows for panel elements such as panes of glass or PMMA to be fixed directly into the groove.

Cover and edging profiles are supplied in bundles. The table shows the quantity included in each bundle.

see also	Page	
GN 10b Aluminum Profiles (Profile Type Light)	QVX	
GN 10b Aluminum Profiles (Profile Type Heavy)	QVX	

Technical Information

Plastic Characteristics QVX

How to order		Slot width n
		Color
		Lenght I
GN 70b-10-KS-2-4	4	Bundle

Sa